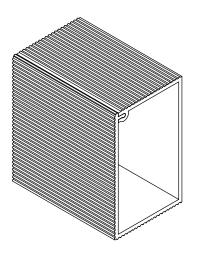
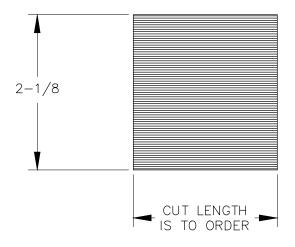
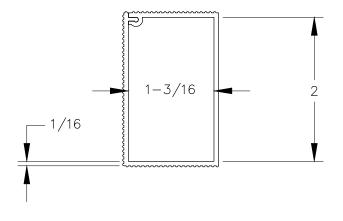


TOP VIEW





FRONT VIEW



SIDE VIEW



ROPRIETARY AND CONFIDENTIAL.	
LL DIMENSIONS HAVE A +/- 1/32" TOLERANCE UNLESS OTHERWISE	
PECIFIED. WE DO NOT RECOMMEND DRILLING OR CUTTING ANY HOLES	ī
EFORE RECEIVING A PRODUCT OR A PRODUCT SAMPLE.	
LL MEASUREMENTS ARE IN INCHES	

PART NAME: WM3		DRAWN BY: TWR	LAST EDITED:		REQUESTED BY:	SHEET: 1 OF 1
SCALE: N.T.S.	TOLERANCE: ± 1/32 "	DATE: 2018.09.25	DATE: 0000.00.00	12:00am	APPROVED BY:	