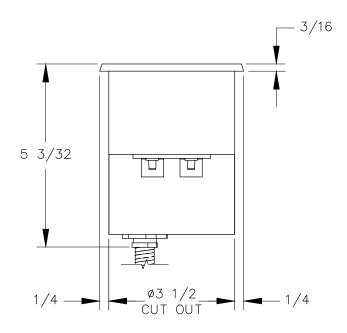
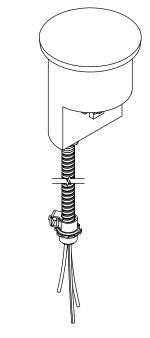


TOP VIEW

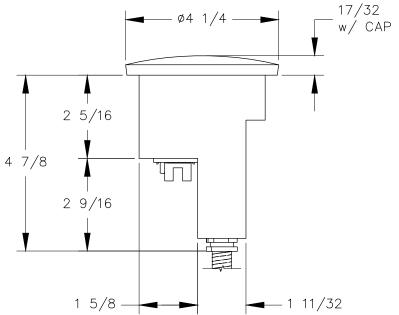


FRONT VIEW



NOTES:

6 ft. CONDUIT.



<u>RIGHT VIEW</u>



P.O. BOX 3333 MANHATTAN BEACH, CA 90266 USA PHONE: 310.318.2491 FAX: 310.376.7650 email: info@mockett.com www.mockett.com

PROPRIETARY AND CONFIDENTIAL.

ALL DIMENSIONS HAVE A +/- 1/32" TOLERANCE UNLESS OTHERWISE ALL DIMENSIONS HAVE A #/- 1/3/2" IULEKANUE UNICESS GITTLANDE SPECIFIED. WE DO NOT RECOMMEND DRILLING OR CUTTING ANY HOLES BEFORE RECEIVING A PRODUCT OR A PRODUCT SAMPLE. ALL MEASUREMENTS ARE IN INCHES.

PART NAME: PCS1A/HW		DRAWN BY:	LAST EDITED: FM		REQUESTED BY:	SHEET: 1 OF 1
scale: N.T.S.	TOLERANCE: ± 1/16"	DATE: 0000.00.00	DATE: 2019.07.11	12:00am	APPROVED BY:	