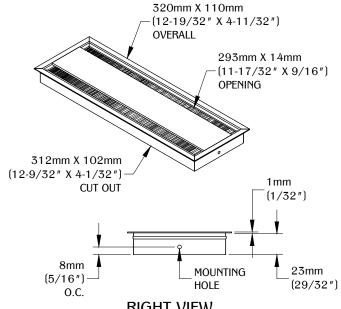
MOCKETT

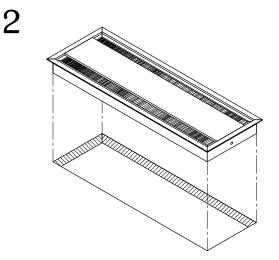
PART #

MAX7

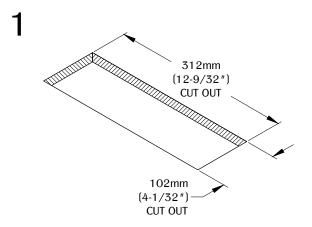
310.318.2491 • 800.523.1269 • www.mockett.com



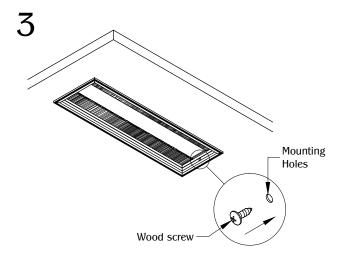
RIGHT VIEW



Install MAX7 into the cut out and be sure it is fully level on the surface.



Determine the position and location of the unit on the work surface. Cut the hole at 312mm X 102mm (12-9/32" X 4-1/32").



Use (2) wood screws through the mounting holes to secure on to the table top.

