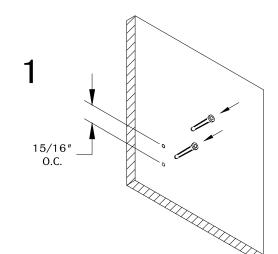
MOCKETT

DOUG MOCKETT & COMPANY, INC.

PART #

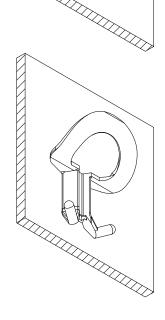
CH1

310.318.2491 • 800.523.1269 • www.mockett.com



3



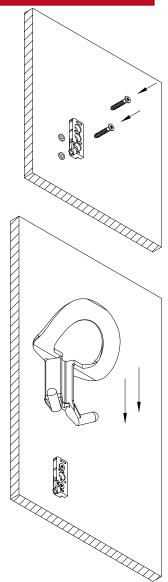


NOTE:

ALL DIMENSIONS HAVE A \pm 1/32" TOLERANCE UNLESS OTHERWISE SPECIFIED. WE DON'T RECOMMEND DRILLING OR CUTTING ANY HOLES BEFORE RECEIVING A PRODUCT OR A PRODUCT SAMPLE.

2

4



15 LBS. MAX WEIGHT.

TABLE OF CONTENTS:



.....1 X CH1



.....1 X Mounting Bracket



.....2 X 1 " Wood Screw



......2 X Screw Anchor part# HK-Anchor (Optional for 40 lbs weight capacity)