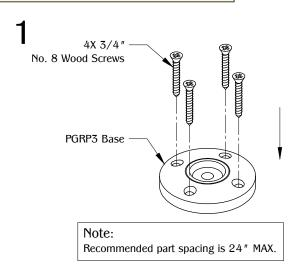
## **MOCKETT**

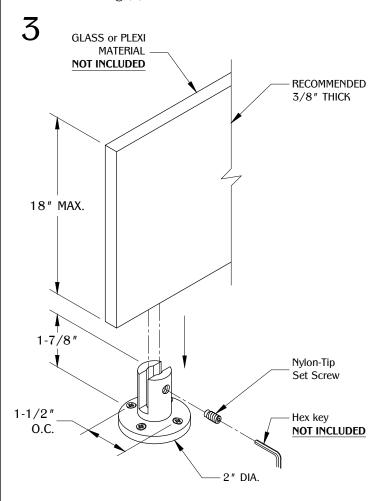
PART #

## PGRP3

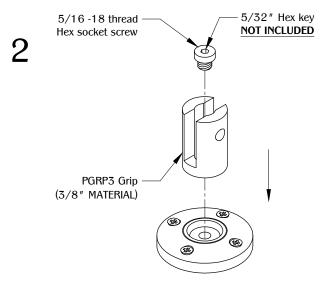
310.318.2491 • 800.523.1269 • www.mockett.com



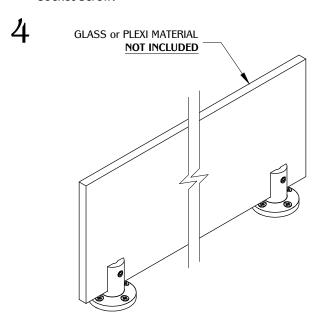
Place PGRP3 Base onto desired work surface. Make sure it is fully leveled onto the surface. Secure using (4) 3/4" No. 8 wood screws.



Align the 3/8 " material to the PGRP3 Grip. Secure the material with the (1) 5/16 " nylon-tip set screw.



Place PGRP3 Grip on top of PGRP3 Base and fasten with the (1) 1/4" 5/16 - 18 thread hex socket screw.



\* \* Note: Minimum (2) holders required per panel.

