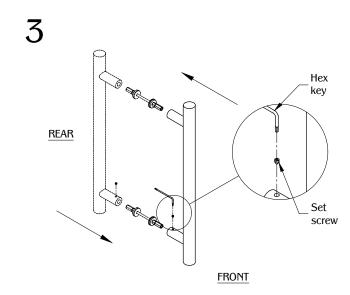
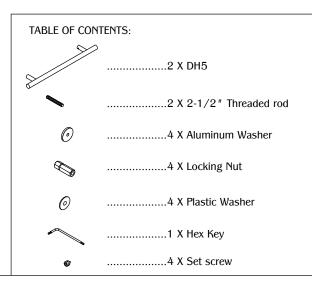


Determine the position and location of the DH5 at the work surface. Drill a 1/4" diameter hole with the recommended on center dimension.

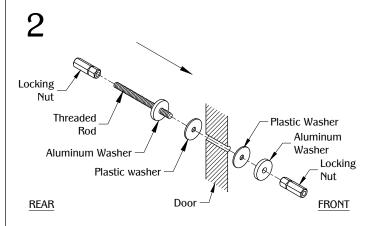


Align the DH5 to the assembled base. Secure it with the (4) set screw using the hex key.



DOOR THICKNESS: 1-3/4" MAX.

2-3/4"



Assemble the base with (1) locking nut, (1) threaded rod, (1) aluminum washer and (1) plastic washer at the back of the work surface. Align the assembly through the predrilled hole. Repeat the same assembly order from the front side.